

CHINA SUNSINE CHEMICAL HOLDINGS LTD.

#### 中国尚舜化工控股有限公司

#### **1H2023 Results Briefing**

15 August 2023

# Disclaimer

The information included in this presentation is being provided for information purposes only and does not constitute an offer to sell, or a solicitation of an offer to purchase, securities of CHINA SUNSINE CHEMICAL HOLDINGS LTD. ("CHINA SUNSINE").

This presentation contains certain forward-looking statements, including assumptions, opinions, expectations and views of the company or cited from third party sources. Various known and unknown risks, uncertainties and other factors could cause the actual results, financial position, development or performance of CHINA SUNSINE to differ materially from the estimations expressed or implied herein. CHINA SUNSINE does not guarantee that the assumptions underlying such forward-looking statements are free from errors, nor does it accept any responsibility for the future accuracy of the opinions expressed in this presentation or the actual occurrence of the forecast developments. No representation or warranty (expressed or implied) is made as to, and no reliance should be placed on, any information, estimates, targets and opinions contained herein, and accordingly, no representative of CHINA SUNSINE or any of its affiliated companies or any of such person's officers, directors or employees accepts any liability whatever arising directly or indirectly from the use of this document.

### **PRESENTATION OUTLINE**

Our Company

**Financial Overview** 

Key Developments

Industry Info and Outlook

# Our Company

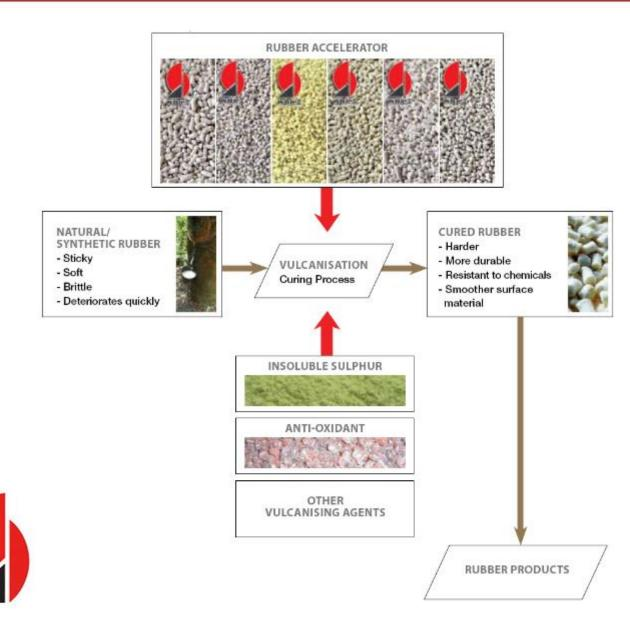
### About CHINA SUNSINE

- ✓ China's largest rubber chemicals producer
- ✓ World's largest producer of Rubber Accelerators
- ✓ One of the world's largest producers of Insoluble Sulphur
- $\checkmark$  Superior product quality and comprehensive product range
- $\checkmark$  Accredited by a strong customer base of top tire makers
- ✓ Beneficiary of stringent environmental protection standards





#### **Our Products: Rubber Chemicals**



# Rubber Chemicals are *Essential Additives*

in the production of rubber products



#### **Our Products - Rubber Chemicals**





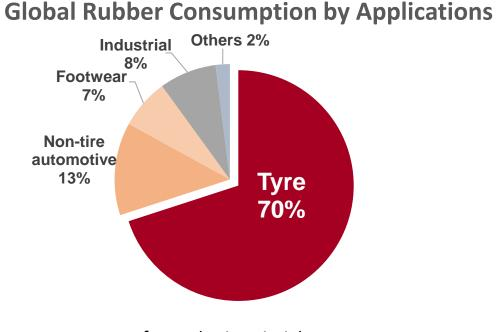


Rubber Accelerators MBT/MBTS/CBS/TBBS/TMTD DPG/DCBS .... Insoluble Sulphur (IS) Anti-Oxidants TMQ /HTMQ 6PPD 4010NA

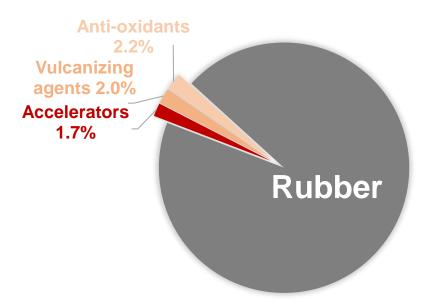




### Rubber/ Rubber Chemicals Consumption



www.fortunebusinessinsights.com

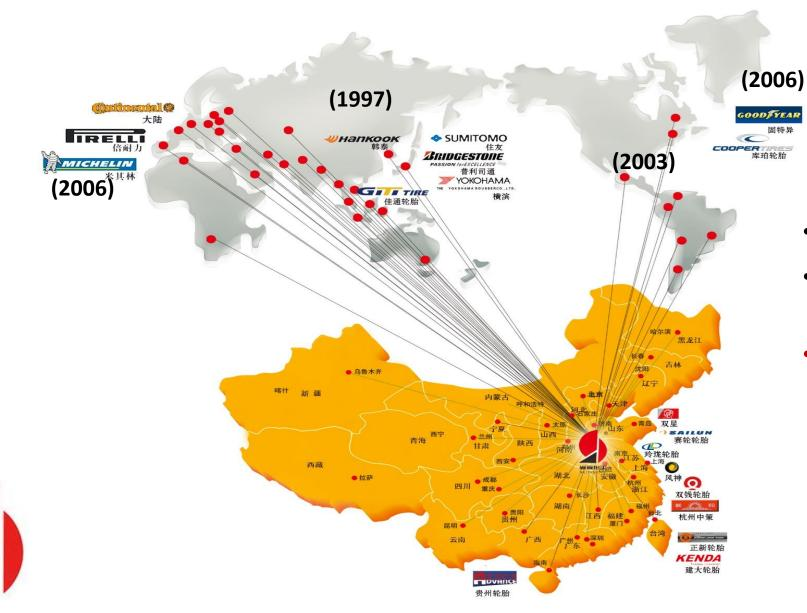


- By volume, rubber chemicals compose around 6% of the total rubber used in tyre manufacturing
- By value, rubber chemicals cost accounts for about 3% of total tyre cost



Note: Above two charts are general information for reference only

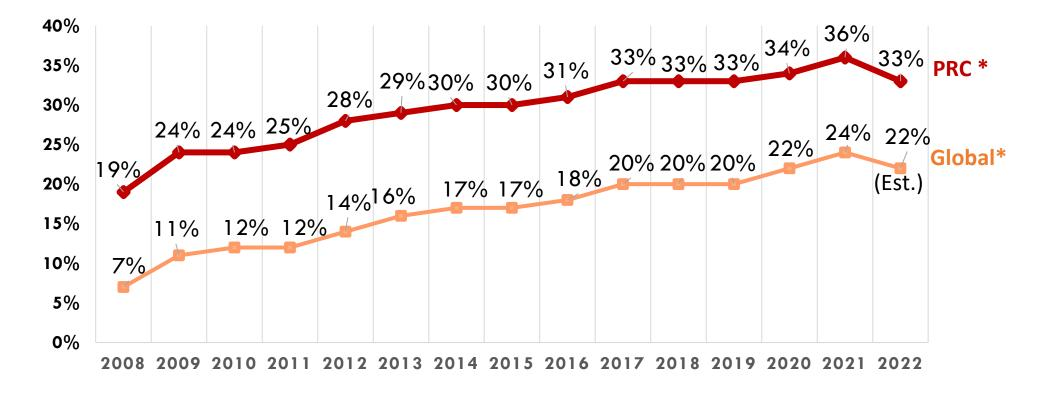
#### Our Strong Customer Base



- Over **1,000** customers globally
- Serves more than 3/4 of the global top 75 tyre makers
- About 40% output exported

#### **Our Rubber Accelerators Market Share**

#### Group's market share of accelerators continued to grow throughout the years



\* Based on published records from China Rubber Association and management's estimation

#### **Our Market Leadership Position**

**GLOBAL TOP 3** 

**ACCELERATOR PRODUCERS** 

#### **INSOLUBLE SULPHUR PRODUCERS**

PRC TOP 3

Company	Annual Capacity 2022	Company		Annual Capacity 2022	
China Sunsine <b>中国尚舜</b>	117,000 tonnes		China Sunsine <b>中国尚舜</b>	60,000 tonnes	
Tianjin Kemai 天津科迈	<b>70,00 tonnes</b>		Yanggu Huatai 阳谷华泰	60,000 tonnes	
Yanggu Huatai 阳谷华泰	60,000 tonnes		Wuxi Huasheng 无锡华盛	30,000 tonnes	



\* Based on browsing of media reports and our management's collection of industrial info

### **Our Production Bases**

TIANJIN

LIAONING

#### Shanxian

- HQ base:
  - RA: 59,500-tonne
  - IS: 10,000-tonne
  - AO: 45,000-tonne
- Hengshun New Materials:
  - IS: Phase I 30,000-tonne
    - Phase II 30,000-tonne (CIP)
  - MBT: Phase I 20,000-tonne (CIP)
- Yongshun New District:
  - RA (TBBS): 30,000-tonne
  - AO: 32,000-tonne

#### **Dingtao Plant**

IS: 20,000-tonne



# **5** production bases in **3** cities



#### Weifang Plant RA: 27,500-tonne



**RA**: Rubber Accelerators **IS**: Insoluble Sulphur **AO**: Anti-oxidants

#### Support facilities at Shanxian:

- Heating plant: Centralised steam production
- Yongshun Env: Waste treatment
- **Controlled landfill**

### **Financial Overview**

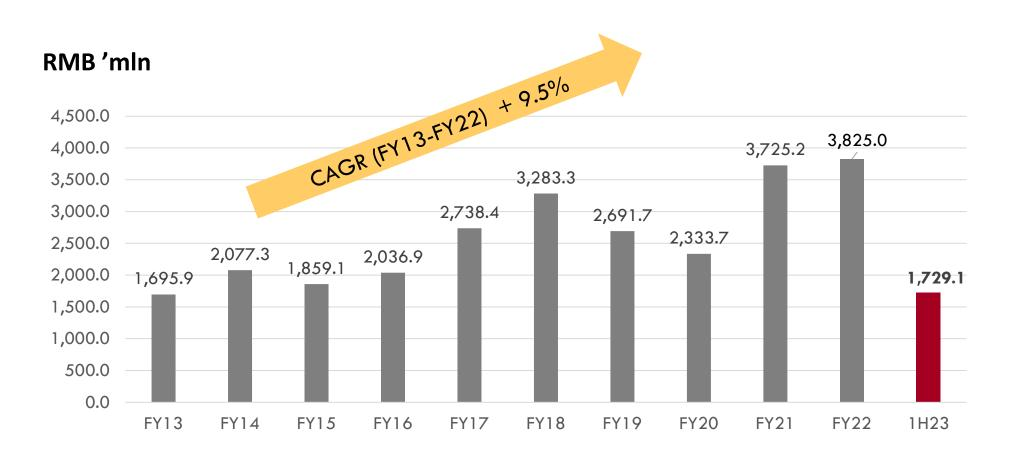
### Financial Highlights

RMB 'mln	First Half Year Ended			
	30/06/23	30/06/22	Change	
Group Revenue	1,729.1	2,022.5	(15%)	
Gross Profit	412.0	694.0	(41%)	
Gross Profit Margin	23.8%	34.3%	-10.5 pts	
Profit Before Tax	236.1	470.1	(50%)	
Profit After Tax	194.6	427.5	(54%)	
EPS (RMB cents/SGD cents*)	20.17/ 3.77	44.06/ 8.24	(54%)	



\* Singapore Dollars to RMB at the exchange rate of 5.3442

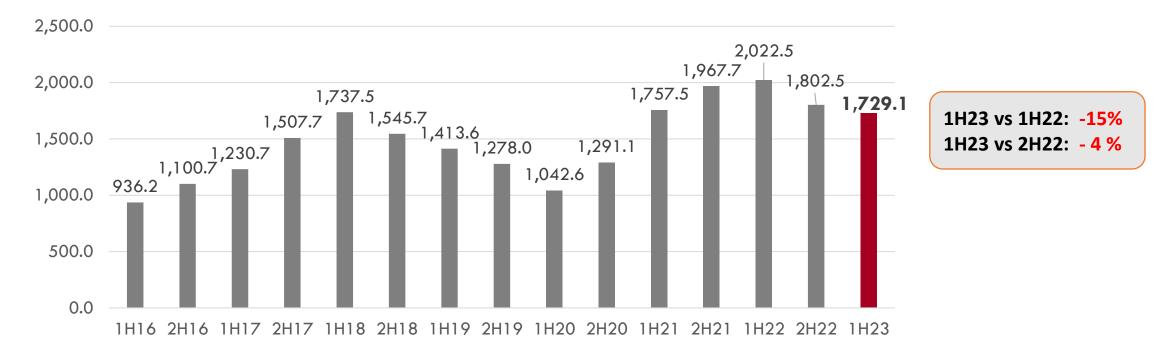
#### **Revenue Growth**





### Revenue (half-yearly)

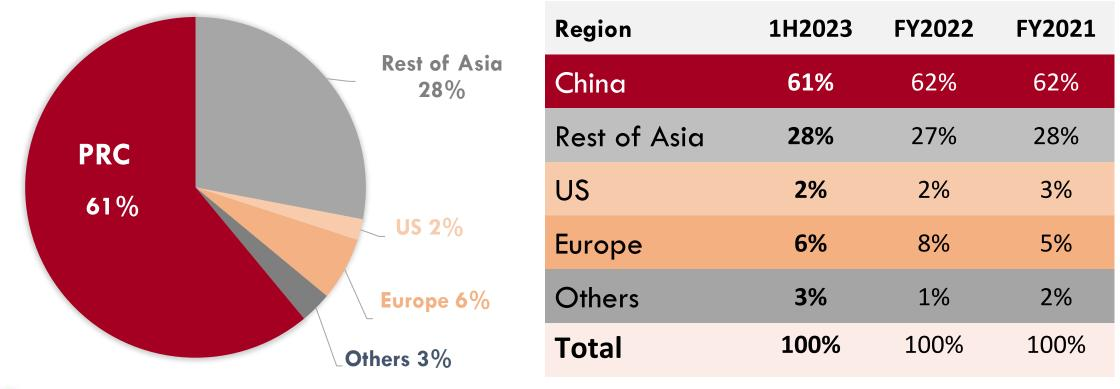
RMB 'mln



• 1H2023 revenue down 15% yoy due to the decrease in ASP, offset by an increase in sales volume

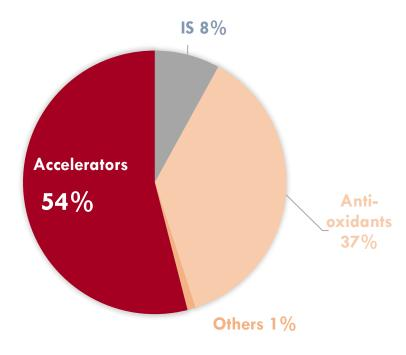


#### Rubber Chemical Sales By Region





#### Rubber Chemical Sales By Products

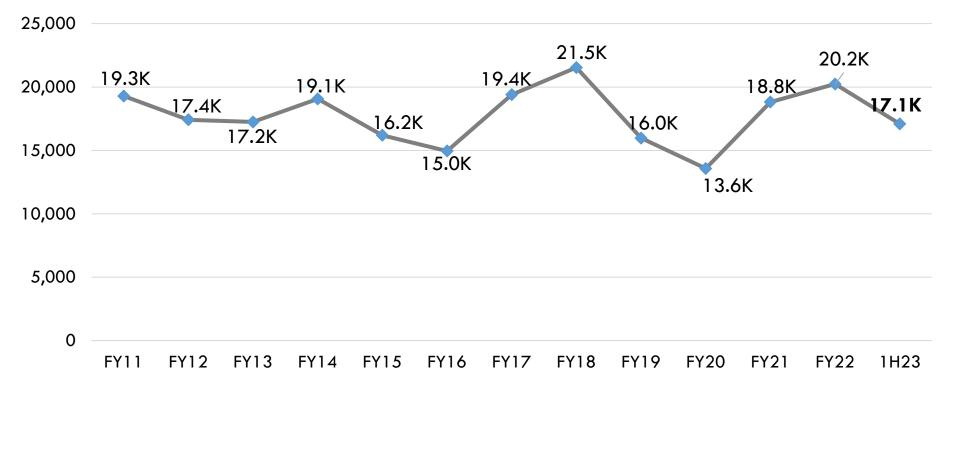


Product	1H2023	FY2022	FY2021	
Accelerators	54%	54%	60%	
IS	8%	8%	8%	
Anti-oxidants	37%	37%	30%	
Others	1%	1%	2%	
Total	100%	100%	100%	



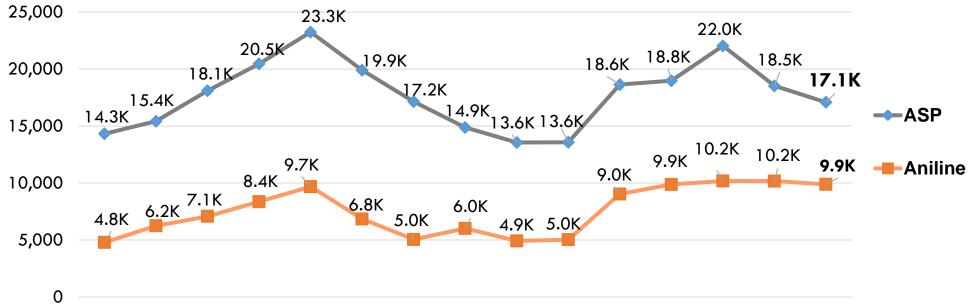
#### **Overall Average Selling Price (ASP)**

#### **RMB/Tonne**



### ASP vs Major Raw Material Price (half-yearly)

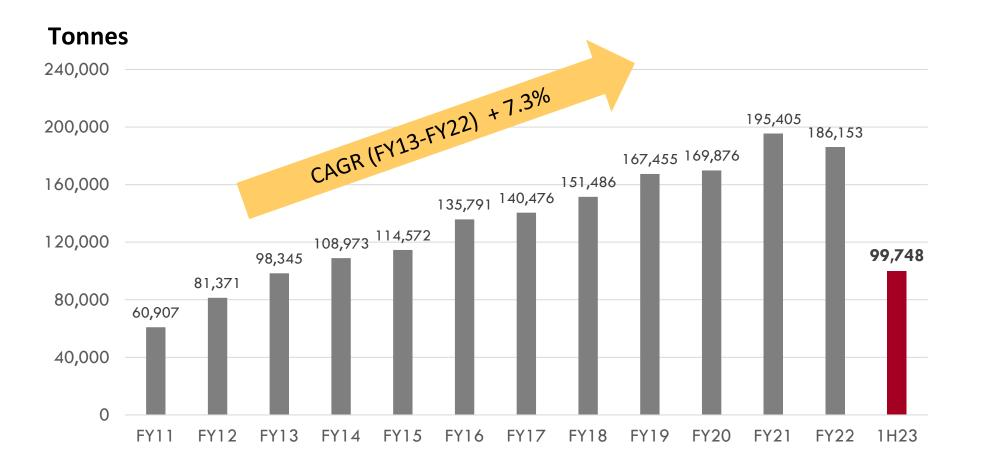
#### **RMB/Tonne**



1H16 2H16 1H17 2H17 1H18 2H18 1H19 2H19 1H20 2H20 1H21 2H21 1H22 2H22 1H23



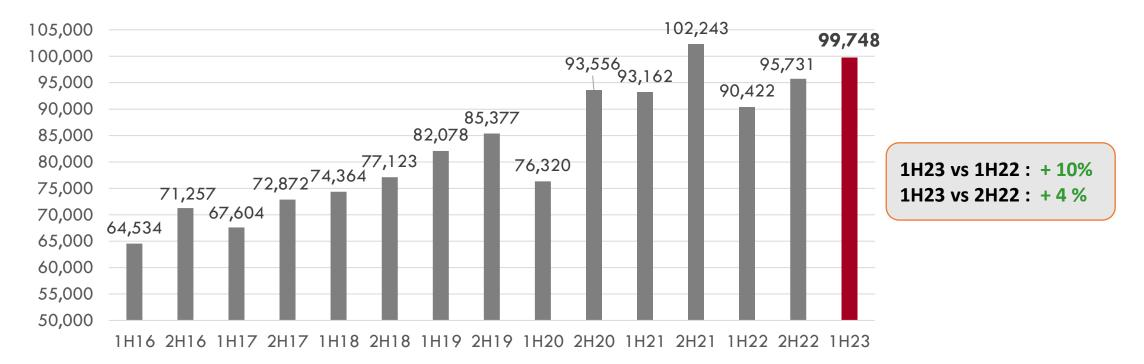
#### Sales Volume





### Sales Volume (half-yearly)

Tonnes

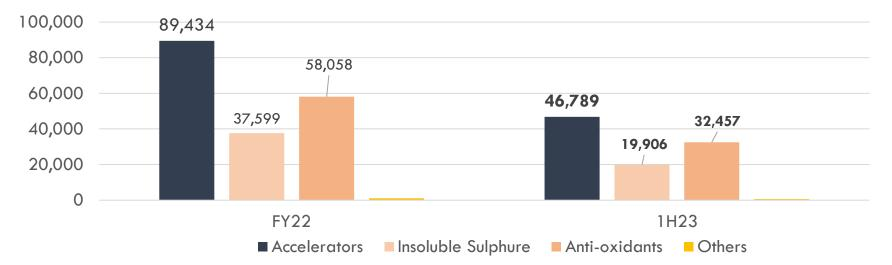


#### 1H23 sales volume up 10% y-o-y mainly due to:

- Production output expansion, and
- Dynamic marketing efforts to cope with intensified competition (adopting more flexible pricing strategy)

#### Sales Volume by Products

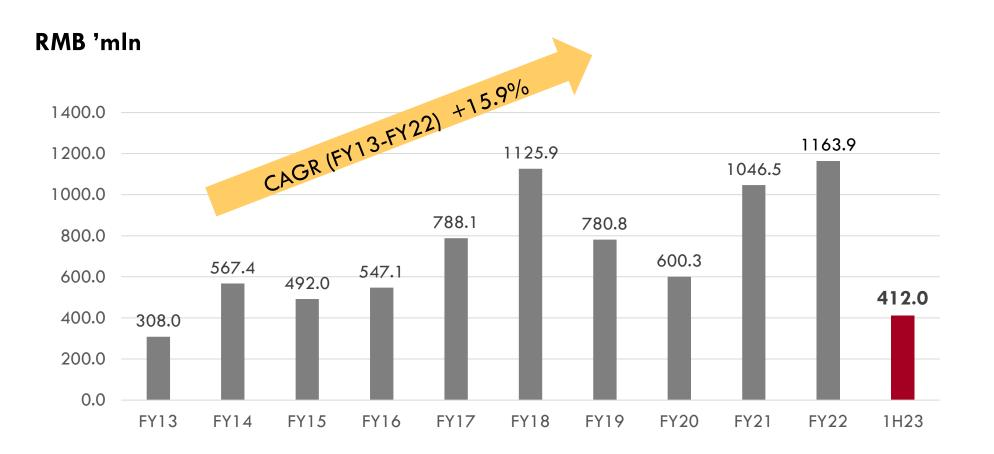
Tonnes



	FY2022 Effective Capacity	FY20212 Utilisation Rate	1H2O23 Effective Capacity	1H2O23 Utilisation Rate
Accelerators	11700	76%	58,500	80%
Insoluble Sulphur	60,000	63%	30,000	<b>66</b> %
Anti-oxidants	69,250	84%	38,500	84%

• New 30,000-tonne & 2,000-tonne Anti-oxidant TMQ & HTMQ capacity was added in 1H2022

#### **Gross Profit**

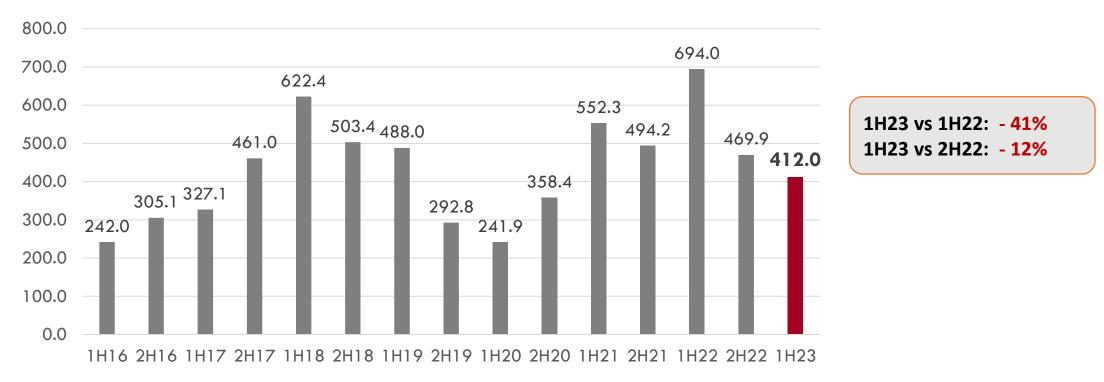




### Gross Profit (half-yearly)

25

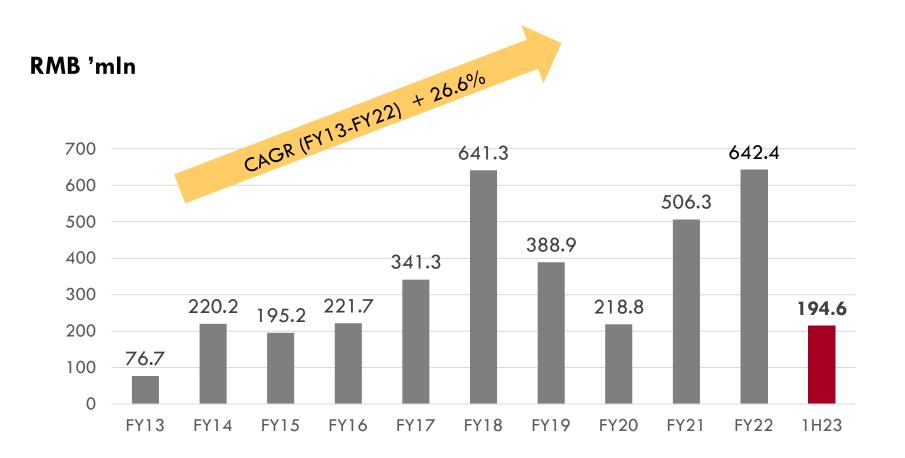
RMB 'mln



• 1H23 Gross profit down 41% yoy due mainly to lower ASP



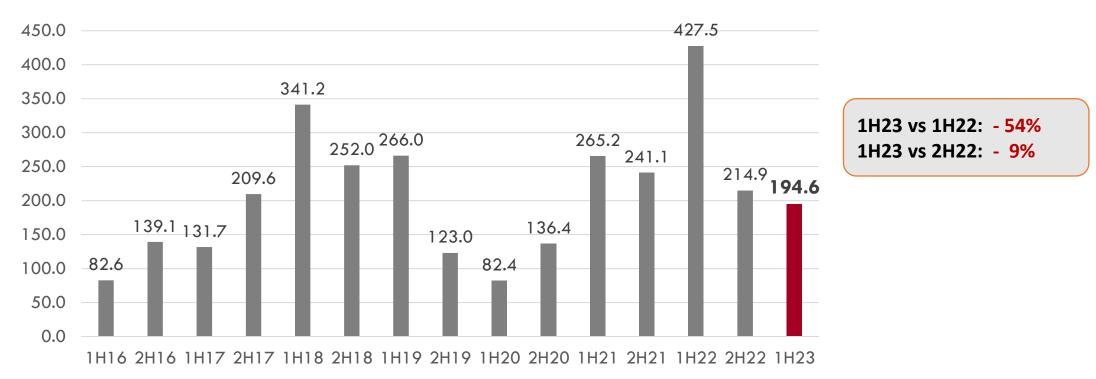
#### Net Profit





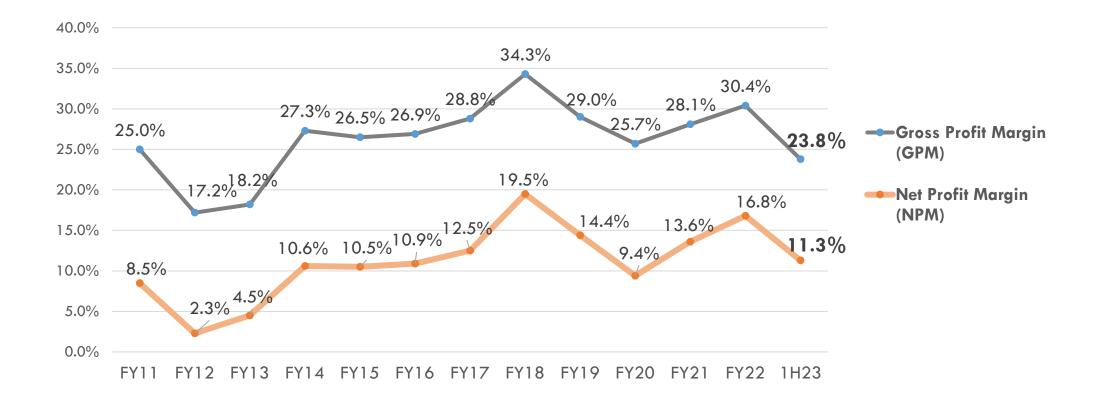
### Net Profit (half-yearly)

RMB 'mln



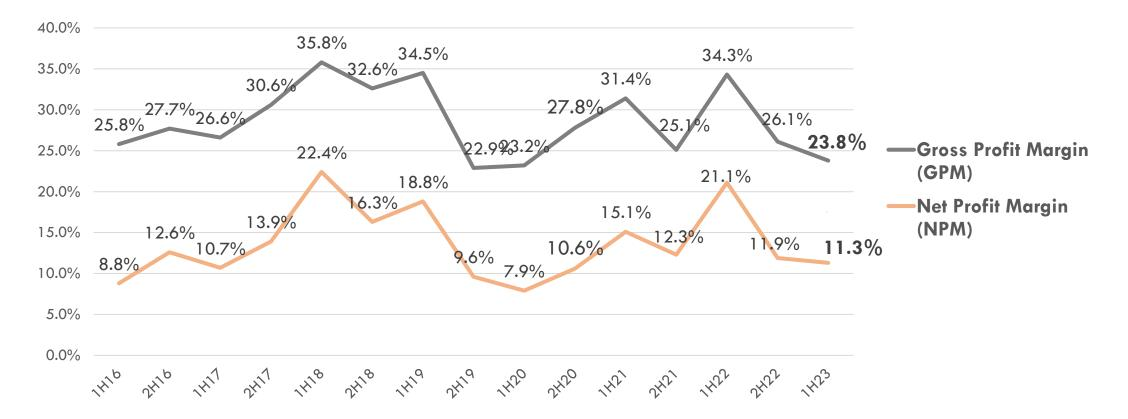


#### Margins Analysis





#### Margins Analysis (half-yearly)



• 1H23 GPM decrease yoy mainly due to the decrease ASP and intensified market competition

### Balance Sheet Highlight

	30/06/2023	31/12/2022	31/12/2021
Current Assets (RMB'mln) *	3,167.9	3,149.8	2,839.5
Current Liabilities (RMB'mln)	433.5	532.7	747.2
Current Ratio	7.31	5.91	3.80
Shareholders' Equity (RMB'mln)	3,757.8	3,691.8	3,176.1
D/E ratio	0	0	0
ROE	5%	17%	16%
NAV per share (RMB cents) (equivalent to SGD cents)	389.98/ 72.97	382.32/ 71.54	327.3/ 61.24
Cash per share (RMB cents) (equivalent to SGD cents)	152.88/ 28.6	143.13/ 26.78	141.93/ 26.56



- Current Assets including cash of RMB 1,475.2 mln

- Singapore Dollars to RMB at the exchange rate of 5.3442

## Key Developments

### Expansion Projects Completed in recent years

Project	Completion
30,000-tonne fully-automated and continuous production of Accelerator TBBS at Shanxian:	
Phase I of 10,000-tonne capacity Phase II of 20,000-tonne capacity	Jan 2019 1H2020
60,000-tonne Insoluble Sulphur at Chemical Zone in Shanxian	
Phase I of 30,000-tonne capacity	Dec 2021
700,000-tonne Controlled Landfill	
Phase I of 50,000-tonne Phase II of 50,000-tonne	1H2021 2H2022
30,000-tonne Anti-oxidant TMQ & 2,000-tonne HTMQ	1H2022



### Expansion Projects in Progress

Project	Schedule	CapEx	Notes
60,000-tonne Insoluble Sulphur			<ul> <li>Adopts continuous production method, the highest standard of</li> </ul>
Phase 2 of 30,000-tonne capacity	Rescheduled to be completed by 1H2024	RMB 100 mln	<ul> <li>production technology, which was developed in-house</li> <li>Awarded "First Prize of Scientific and Technological Progress" issued by CPCIF*</li> </ul>
60,000-tonne Continuous production of High-Quality MBT ("MBT project")			<ul> <li>Innovative technology was jointly developed by our R&amp;D team and Tsinghua University's</li> </ul>
Phase I of 20,000-tonne capacity	To be completed by end of 2023	RMB 200 mln	<ul> <li>Academician team</li> <li>For this achievement, the Group was entitled to a government grant of RMB 24.36 mln</li> </ul>

\*CPCIF: China Petroleum Chemical Industry Federation

### Annual Capacity

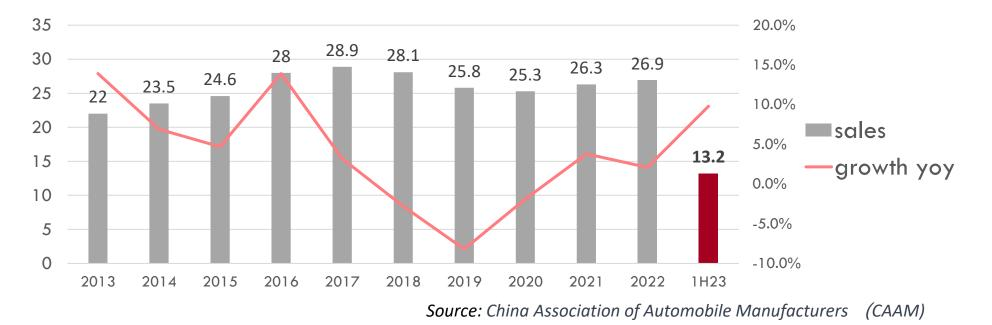
	FY18	FY19	FY20	FY21	FY22	FY23	FY24e
Rubber Accelerators	87,000	97,000	117,000	117,000	117,000	117,000	117,000
Insoluble Sulphur	30,000	30,000	30,000	30,000	60,000	60,000	60,000
Anti-oxidants (TMQ & 6PPD)	45,000	45,000	45,000	45,000	77,000	77,000	77,000
Total	162,000	172,000	192,000	192,000	254,000	254,000	254,000

Note: Annual capacity refers to the capacity by the end of each financial year, and is exclusive of the capacity of intermediary materials such as MBT and 4ADPA

# Industry Info and Outlook

#### China's New Car Sales

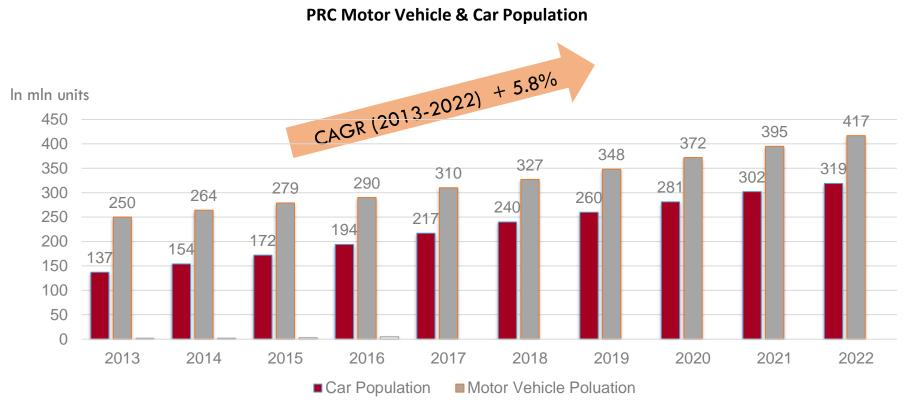
in million units



• China is the world's largest automobile market. It has been experiencing steady growth in car sales for the past several years. 13.24 million units sold in 1H2023, up 9.8% yoy

 New Energy Vehicles (NEVs) is a strong driver. The increasing trend will continue, given the Chinese government's incentives and commitment to promoting the development of the NEV industry and reducing carbon emissions.

#### **PRC Vehicle Population**



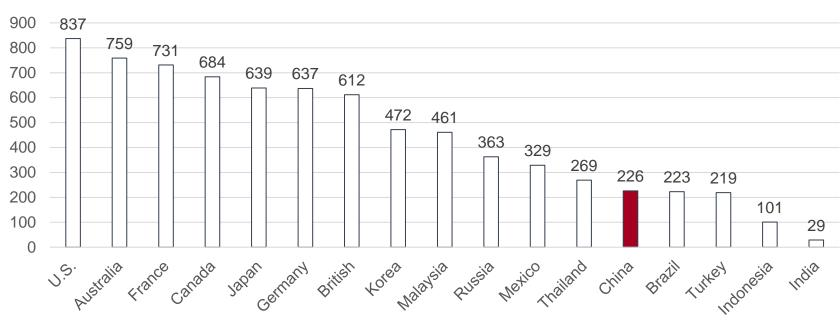
http://www.gov.cn/shuju/2023-01/11/content\_5736278.htm

• China's total car population ranks No. 1 in the world



### **Global Car Population**

#### Car ownership per 1000 people in global major auto markets in 2022



Source: www.163.com

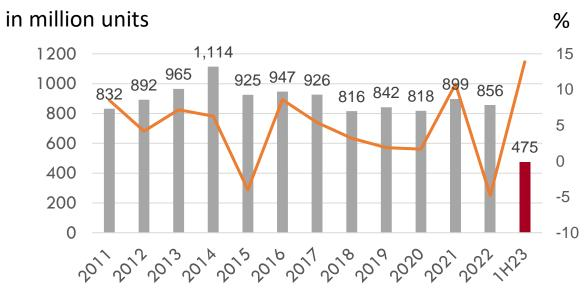
• Global vehicle population is growing, mainly driven by rising car ownership in developing countries





### Tyre Industry Info

#### PRC Vehicle Tyre Production



Source: www.myzaker.com

The global tyre market size reached 2,321.3 Million Units in 2022. Looking forward, it will reach 2,741.2 Million Units by 2028, exhibiting a growth rate (CAGR) of **2.88%** during 2023-2028.

-by IMARC Group



- China's tyre sales reached 475 million units in 1H23, up 13.9% yoy
- In 1H23, China's domestic tyre companies maintained a high level of production capacity, with consecutive months of significant growth in foreign trade exports.

### **Operating Environment & Industry Outlook**

- Greater challenges and uncertainties in macro-economic environment, impacted by a variety of factors, such as slower-than-expected eco recovery, interest rate hike, high inflation, complex and worsening US-China relationship, de-coupling of China and Western Economies, and Ukraine-Russia conflict etc
- Volatile International crude oil prices leading to fluctuation in the prices of our main raw materials
- Intensified market competition resulted from expansion projects successively launching into the market in recent years
- Expected increase in production utilisation rate of tyre manufacturing companies will lead to an increase in demand for rubber chemicals



• Chinese economy is gaining momentum and on track to normalised growth

### Group's Strategy

#### **Production and Sales Equilibrium**

Higher production leads to higher sales volume, which in turn stimulates even higher production

- Our goal Strive to increase sales volume and strengthen our market leadership position
- Expanding capacity to meet the increased demand for our products
- Continue to adopt a more flexible pricing strategy
- Strengthen its management team and tighten costs control
- Poised for long-term and sustainable growth

### Competitive Strengths

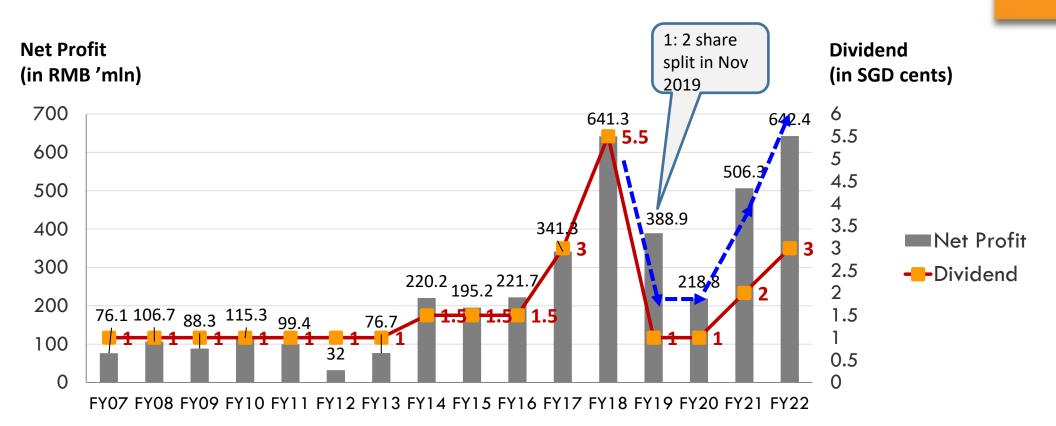
Market Leadership	<ul> <li>World largest accelerators and China's biggest IS producer</li> <li>Our accelerator products capture 33% of PRC market and 22% of global market</li> <li>Listed in the first batch of "National Champion Manufacturing Enterprise"</li> </ul>
Products & Economy of Scale	<ul> <li>Full range of essential rubber chemicals with superior quality</li> <li>Stable &amp; consistent supply</li> <li>Largest capacity with economies of scale</li> </ul>
Strong Customer Base	<ul> <li>Over 1,000 customers worldwide spanning over 40 countries</li> <li>Serving 3/4 of global top 75 tyre manufacturers</li> <li>About 40% output exported</li> </ul>
Environmental Protection advantage	<ul> <li>Early adopter of Environmental protection initiative</li> <li>1/3 of capex invested in environmental protection and safety</li> </ul>
R&D Capability	<ul> <li>Transformation towards "Green, Automated &amp; Continuous" production</li> <li>R&amp;D in partnership with Tsinghua &amp; Qingdao University of Science &amp; Technology</li> <li>Provincial-level R&amp;D centre and "High-tech Enterprise" Award</li> </ul>
Financial strength	<ul> <li>Strong cash position</li> <li>Ready resources such as funds and land for further expansion</li> </ul>

#### Listed On SGX Mainboard

#### SHARE PERFORMANCE

<ul> <li>China Sunsine Chemical Holdings Ltd. (QES.SI) ☆</li> <li>SES - SES Delayed Price. Currency in SGD</li> <li>0.3750 0.0000 (0.00%)</li> <li>At close: 04:45PM SGT</li> </ul>	
🕀 Indicators 🕀 Comparison 🧳 Events 🌝 📋 5Y ~	TT 1W ~ ~ ~ 🔗
QES.SI 0.3750	yahoo/finance
And	0.7000
	0.6000
	0.5000
D S D D	D D D 0.3000
	0.3000 110.00K
2019 Jul 2020 Jul 2021	Jul 2022 Jul 2023 Jul
<ul> <li>Since IPO, no new share place</li> </ul>	ment and rights issue

### **Dividend Payment History**





Paid Interim Special Dividend : SGD 0.5 cents per share (in celebrating 15<sup>th</sup> Anniversary of IPO)
 Proposed Final Ordinary Dividend : SGD 1 cent per share
 Proposed Final Special Dividend : SGD 1.5 cents per share

Total dividend for FY2022 will be SGD 3 cents, payout ratio at 23%

#### **Investment Merits**

- ✓ Market leadership position and largest market share in rubber accelerators
- ✓ Strong customer base
- ✓ Capacity expansion ongoing, focusing on growing sales volume and market share
- ✓ Strong cash position (cash per share SGD 28.6 cents) with no bank loan
- ✓ 15-year track record & annual dividend payment since IPO
- ✓ NAV per share SGD 73 cents. Price/NAV only 0.5X



### Chairman's Message

"China's economy was gaining momentum and on track to normalised growth in the first half of this year. Auto sales reached 13.24 million units in 1H2023, representing a 9.8% increase year-on-year. The production utilisation rate of tyre manufacturers also improved.

The Group will strive to increase its sales volume amid the intense price competition under the guidance of the 'Sales & Production Equilibrium'. The Group will also continue to adopt a more flexible pricing strategy, strengthen its market leadership position, and tighten costs control.

Given our strong balance sheet and financial stability, our market leadership position, our ability to consistently provide high-quality, economies of scale, a wide variety of rubber chemical products, and compliance with national environmental protection laws and regulations, we remain confident about the Group's profitability in the next 12 months."



Mr. Xu Chengqiu Executive Chairman

# **Q & A**

#### MEDIA/INVESTOR CONTACT Tong Yiping, CFO, tongyiping@ChinaSunsine.com Jennie Liu, IR Manager, jennie@ChinaSunsine.com

18 Cross Street, #07-08 Singapore 048423 (+65) 6220 6686 www.ChinaSunsine.com